
Features & Facilities

Sine Cera is a haven for those seeking a deeper connection with themselves, with others, and with the natural world. We provide a 100-bed retreat centre where you can relax, reflect, and recharge surrounded by the unique beauty of the Australian rainforest.



Retreats

Sine Cera is a wellness retreat centre nestled in pristine rainforest, where you can heal your mind, body, and soul, all while contributing to a greater cause.

This eco-friendly retreat centre will become your home while you disconnect from the chaos of modern life and allow yourself to forge deeper connections with yourself and others. Come and discover your inner peace in the outer world.



About Us

When your group stays at Sine Cera, you're not just investing in the wellbeing of yourself and your group; you're also providing funds for worthwhile causes in the local community and beyond.

Sine Cera is part of the Dharma Care family, a Northern NSW charity that exists to create generational change in the lives of disadvantaged people in regional communities in Australia and overseas.

All proceeds from our rainforest retreat go directly towards supporting the activities of Dharma Care, so when you stay with us, you're also helping people who are in desperate need of support and care.

An Overview of Sine Cera

Walks and Private Swimming holes



Fahr House

Twin single, queen or king for 30 people in 15 rooms All rooms open on to verandas 8 large spacious bathrooms Air-conditioned lounge – 80 m2 Mini kitchen, sink, microwave, bar fridge Toaster & hot water urn 55-inch flat screen TV & DVD player, HDMI cable Blue tooth sound system Slow combustion fireplace Bath and Infrared sauna for one person



Fahr House

Modest and clean accommodation in a rainforest setting. Configurable to king singles, twin or double rooms. Spacious lounge room centrally located. Private spaces to relax on the large wrap around verandah with access from every room.









The Chalet

Bunk accommodation for 70 people 7 rooms each with 10 bunks (5 double bunks) Separate toilet and ensuite bathroom in each room Wrap around verandas in the rainforest canopy 100m2 large meeting room for a workshop space and tuition hall - fully air conditioned Great views of the surrounding ridges



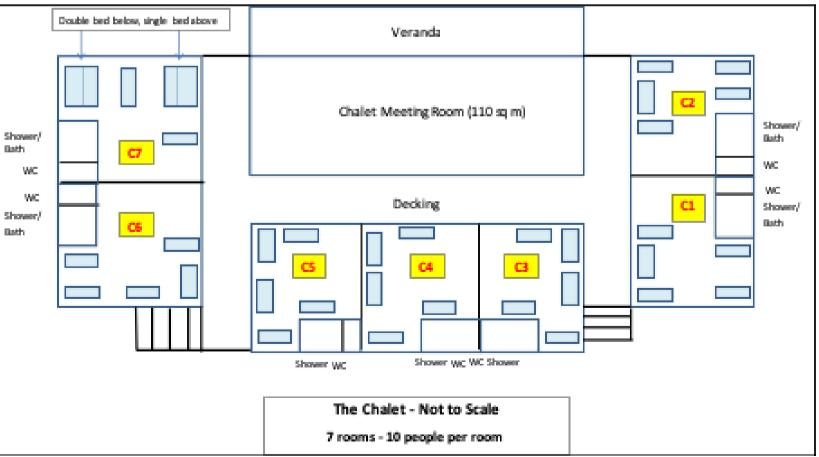
The Chalet

The perfect mixture of nature, comfort and affordability. Suitable for large groups, families, school groups and economic budgets. Closest accommodation to the main walking trails.










Commercial Kitchen

Walk-in cool room and freezer room Large pantry for dry food storage 2 commercial gas stoves with ovens 1 deep freeze unit Commercial dishwasher 4 sinks and cleaning items 2 microwaves Food processor 2 large toasters 2 large rice cookers 1 bain marie Pots, pans, saucepans, baking trays & cooking utensils Crockery & cutlery for 100



Dining Hall & Guest Lounge

Very large space - 315 m2 for dining, lounging and for running workshops for large groups Seating and cutlery for over 100 Normally divided into dining area + lounge Several pedestal fans Large slow combustion fire place Opens on to 27 m long wrap around veranda Views for sunrise and sunset

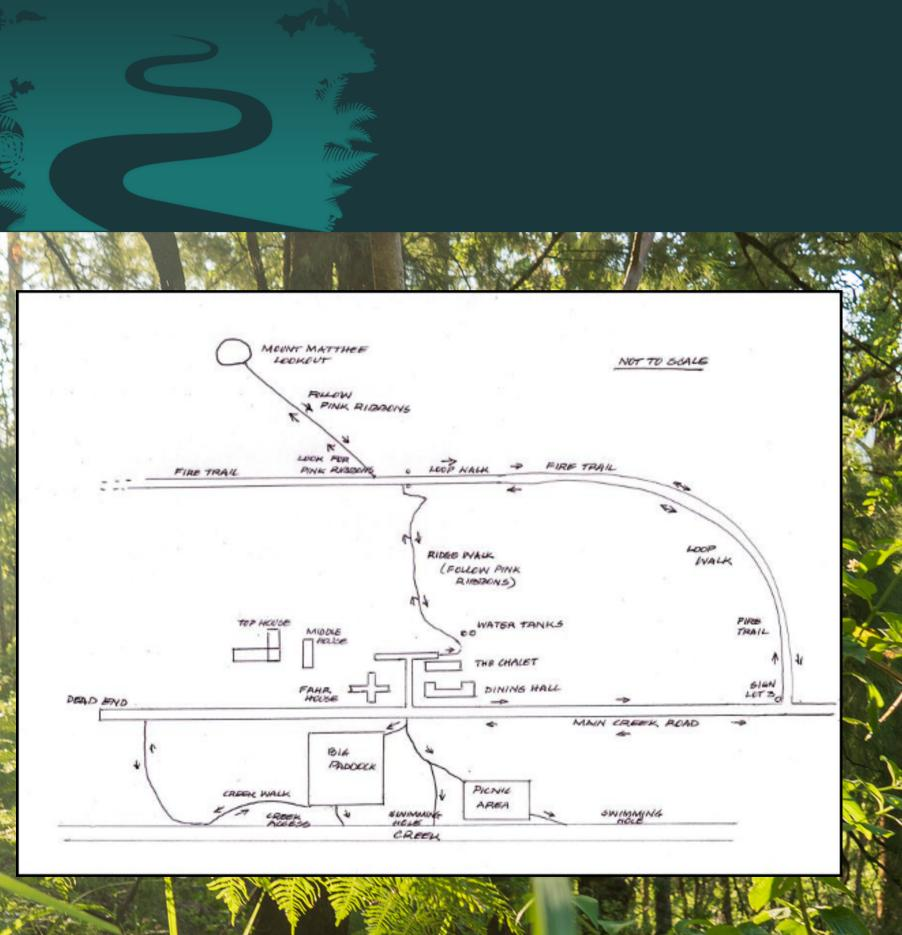


Walking Trails

There are several walking trails on the property and multiple access points and swimming holes in the cooling creek.

There are also many walking trails and spectacular lookouts in the World Heritage listed Border Rangers National Park that adjoins Sine Cera.

Access to the National Park is approximately 20 minutes away by car.





Relax, refresh, refocus

We're here to bring rest, rehabilitation and relaxation to your busy life.



The healing power of nature

Immersed in the beauty of the Australian rainforest, Sine Cera is a place to restore your wellbeing through mindful living, meaningful connections and selfless giving.

sinecera.org.au



Sine Cera Rainforest retreat

Photograhy - Donatella Parisini